

Australian Government

Status of Women Report Card

Australia is ranked 43rd for gender equality internationally¹



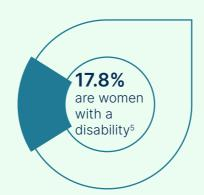
28.3% were born overseas

48.5% have a parent born overseas³

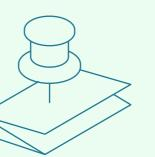


29.4% are under the age of 25

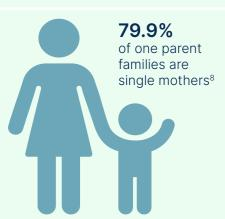
18.0% are 65 and over4



28.4% live in regional or remote Australia⁶







Australia has the

Approximately

1 in 9 women

suffer from endometriosis¹⁵

4th highest level of tertiary educated women in the OECD9

On average women aged 15-64 years do

55.4 hours of work a week (2 hours more than men)

34.7 hours of these are unpaid¹⁰

Single women are the majority

30% single men

of rent assistance recipients

20% couples¹⁷




22% of young men

believe that men should take control in relationships



women prefer the man to take control¹²



1 in 2

women

have experienced sexual

harassment in their lifetime¹³

1 in 4

men

women

1 in 4

have experienced sexual

men

violence in their lifetime¹⁴

There is gender segregation in how we work. Women work:



96.6% of hours worked

86.9% hours worked by by child registered carers nurses



to receive a diagnosis after first seeing a doctor¹⁶

5 years

It takes an average of

The full-time gender pay gap is a record low, but women still earn less on average



79.9%

hours

worked by

Full-time weekly pay gap²³

primary Total annual taxable school teachers²¹

Hourly earnings 11.6% pay gap²²

13.3%

income gap

55% drop in earnings for the mother in the 5 years following childbirth,

while men's

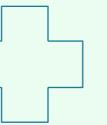
unchanged²⁵

remains



In the last 10 years, there has been a three-fold increase

in intentional self-harm hospitalisations for young girls¹⁸

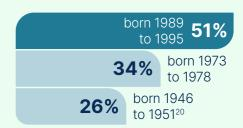


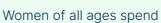
immediately after graduation, full-time starting salaries average

A gender pay gap emerges



Young women are more likely to report experiencing sexual violence in their lifetime







Women do more unpaid housework than men even when they are the primary breadwinner

5 hour gap



Women approaching retirement have

23.1% less superannuation than men of the same age²⁸



- World Economic Forum (2022). Global Gender Gap Report 2022, released 13 July 2022. https://www.weforum.org/reports/global-gender-gap-report-2022/
- 2 ABS (2022). Estimates of Aboriginal and Torres Strait Islander Australians, 2021. https://www.abs.gov.au/statistics/people/people-and-communities/cultural-diversity-census/2021. Additional information accessed through TableBuilder.
- 3 ABS (2022). Cultural diversity: Census, 2021. https://www.abs.gov.au/statistics/people/people-and-communities/cultural-diversity-census/2021. Additional information accessed through TableBuilder.
- 4 ABS (2022). National, state and territory population, 2022. https://www.abs.gov.au/statistics/people/population/national-state-and-territory-population
- 5 ABS (2019). Disability, ageing and carers, Australia: Summary of Findings, 2018. https://www.abs.gov.au/statistics/health/disability-ageing-and-carers-australia-summary-findings
- 6 ABS (2021). Census of Population and Housing, 2016. Office for Women calculations, accessed through TableBuilder.
- ABS (2021). General Social Survey: Summary Results, Australia, 2020, Table 5. https://www.abs.gov.au/statistics/people-and-communities/general-social-survey-summary-results-australia
- 8 ABS, Labour Force Status of Families, Released 18 October 2022.
- 9 OECD (2023), Adult education level (indicator). doi: 10.1787/36bce3fe-en (Accessed on 24 February 2023) https://data.oecd.org/eduatt/adult-education-level.htm#indicator-chart
- ABS (2022). How Australians Use Their Time, 2020-21, Table 6. Office for Women calculations. https://www.abs.gov.au/statistics/people/people-and-communities/how-australians-use-their-time
- 11 ABS (2023). Labour Force, Australia, January 2023. https://www.abs.gov.au/statistics/labour/employment-and-unemployment/labour-force-australia/latest-release
- Politoff, et al. (2019). Young Australians' attitudes to violence against women and gender equality: Findings from the 2017 National Community Attitudes towards Violence against Women Survey (NCAS). ANROWS Insights, Issue 01/2019. Sydney: ANROWS. https://www.anrows.org.au/NCAS/2017/youth-report-findings/
- 13 ABS (2021). Sexual harassment, 2016. https://www.abs.gov.au/articles/sexual-harassment
- 14 ABS (2021). Sexual violence victimisation, 2016. https://www.abs.gov.au/articles/sexual-violence-victimisation
- 15 AIHW (2019). Endometriosis in Australia: prevalence and hospitalisations, August 2019. https://www.aihw.gov.au/getmedia/a4ba101d-cd6d-4567-a44f-f825047187b8/aihw-phe-247.pdf.aspx?inline=true
- Armour, et al. (2020). Endometriosis and chronic pelvic pain have similar impact on women, but time to diagnosis is decreasing: an Australian survey. Science Reports, 10(16253). https://doi.org/10.1038/s41598-020-73389-2
- 17 Commonwealth Rent Assistance 2018 data commissioned from Department of Social Services for the Equality Rights Alliance (2020). Equality Rights Alliance National Plan on Gender Equality 2020. http://www.equalityrightsalliance.org.
 au/wp-content/uploads/2020/05/PRINT-Affordable-and-Appropriate-Housing-for-Women-final-2020.pdf
- 18 AIHW (2021). Suicide & self-harm monitoring: Intentional self-harm hospitalisations among young people 2020-21. https://www.aihw.gov.au/suicide-self-harm-monitoring/data/suicide-self-harm-monitoring-data
- 19 Quality Indicators for Learning and Teaching. *Graduate Outcomes Survey 2022*, https://www.gilt.edu.au/surveys/graduate-outcomes-survey-(gos)
- Townsend, N., Loxton, D., Egan, N., Barnes, I., Byrnes, E., & Forder, P. (2022). A life course approach to determining the prevalence and impact of sexual violence in Australia: Findings from the Australian Longitudinal Study on Women's Health (Research report 14/2022). ANROWS. https://www.anrows.org.au/publication/a-life-course-approach-to-determining-the-prevalence-and-impact-of-sexual-violence-in-australia-findings-from-the-australian-longitudinal-study-on-womens-health/
- Borland (2022). Australian women are largely doing the same jobs they've always had, latest data shows. *The Conversation*. https://theconversation.com/australian-women-are-largely-doing-the-same-jobs-theyve-always-had-latest-data-shows-195014
- 22 ABS (2022). Gender Indicators, Gender pay gap measures, May 2021. https://www.abs.gov.au/statistics/people-and-communities/gender-indicators
- 23 ABS (2022). Gender Indicators, Gender pay gap measures, November 2022. https://www.abs.gov.au/statistics/people/people-and-communities/gender-indicators
- 24 ATO (2022). Taxation statistics 2019-20: Individuals statistics. https://www.ato.gov.au/About-ATO/Research-and-statistics/In-detail/Taxation-statistics/Taxation-statistics-2019-20/
- E Bahar, N Bradshaw, N Deutscher, M Montaigne (2022). Children and the gender earnings gap, Treasury Round Up October 2022. https://treasury.gov.au/sites/default/files/2022-11/p2022-325290-children.pdf
- 26 ABS (2021). How Australians Use Their Time, Table 1 Time Spent, 2020-21. https://www.abs.gov.au/statistics/people/people-and-communities/how-australians-use-their-time
- 27 Melbourne Institute, Applied Economic & Social Research (2019) HILDA Statistical Report Waves 1 to 17, p.98. https://melbourneinstitute.unimelb.edu.au/hilda/publications/hilda-statistical-reports/past-reports
- 28 ATO (2020) Taxation statistics 2019-20, Snapshot Table 5, Chart 12, Median super balance by age and sex. https://www.ato.gov.au/About-ATO/Research-and-statistics/In-detail/Taxation-statistics/Taxation-statistics-2019-20/